









No. 58019-U

## **Corporate Presentation**

CIMB 11th
Annual Malaysia
Corporate Day

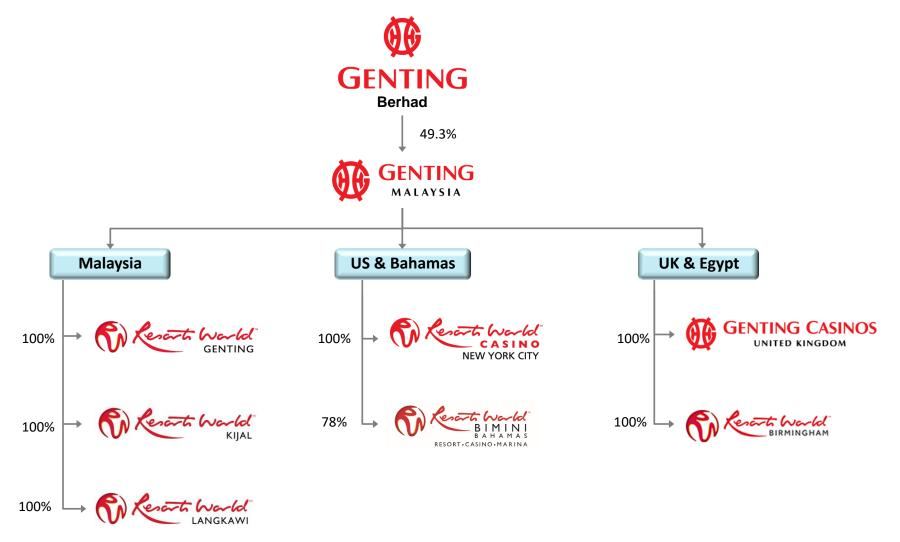
4 January 2019

## AGENDA

- **1** GROUP OVERVIEW
- 2 KEY PROPERTIES
- **3** FINANCIAL HIGHLIGHTS
- 4 MALAYSIA OPERATIONS
- **5** OVERSEAS OPERATIONS
  - UNITED KINGDOM & EGYPT
  - US & BAHAMAS
- 6 PROSPECTS & FOCUS



## **OVERVIEW**GROUP CORPORATE STRUCTURE





## OVERVIEW GROUP'S KEY PROPERTIES

#### **Resorts World Genting (RWG)**

- Malaysia's largest integrated resort destination
- ~19.2m visitors in 9M18
- ~10,500 rooms across 7 hotels
- ~13,800 employees

#### **Resorts World Casino New York City**

- Market leader in the Northeast US region
- ~5.8m visitors in 9M18
- ➤ ~1,000 employees

#### **Genting UK**

- ~3.1m visitors in 9M18
- Operates 43 casinos
  - 6 casinos in London
  - 37 casinos outside London
- ~3,600 employees

#### **RW Bimini**

- 78 : 22 joint venture
- Offers gaming, accommodation, leisure and entertainment in the resort
- > ~530 employees



## KEY PROPERTIES



#### MALAYSIA

#### **RESORTS WORLD GENTING**





UK

## GENTING UK RESORTS WORLD BIRMINGHAM





US


#### **RESORTS WORLD CASINO NEW YORK CITY**





#### **BAHAMAS**

#### **RESORTS WORLD BIMINI**





## FINANCIAL HIGHLIGHTS







## **OVERVIEW**FINANCIAL HIGHLIGHTS – 3Q18 & 9M18

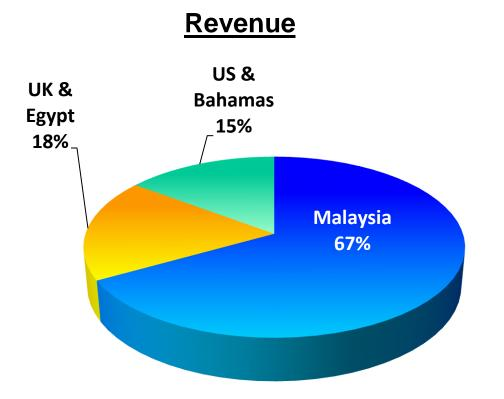
In RM'mil	3Q18	3Q17	% Change	9M18	9M17	% Change
Revenue	2,599	2,270	↑15%	7,421	6,786	↑9%
Adjusted EBITDA	815	438	↑86%	2,124	1,539	↑38%
Adjusted EBITDA Margin	31%	19%		29%	23%	
Net Loss	(1,512)	173	↓>100%	(792)	642	↓>100%

- Improved performance aided by Malaysian operations
- New GITP facilities and attractions at RWG have been well received
- Net loss mainly due to impairment loss in Mashpee Notes

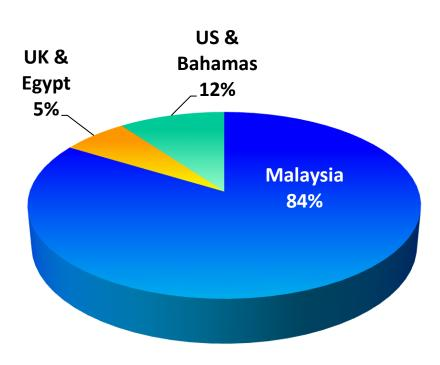


#### **OVERVIEW**

#### **REVENUE & ADJUSTED EBITDA BY GEOGRAPHY – 9M18**

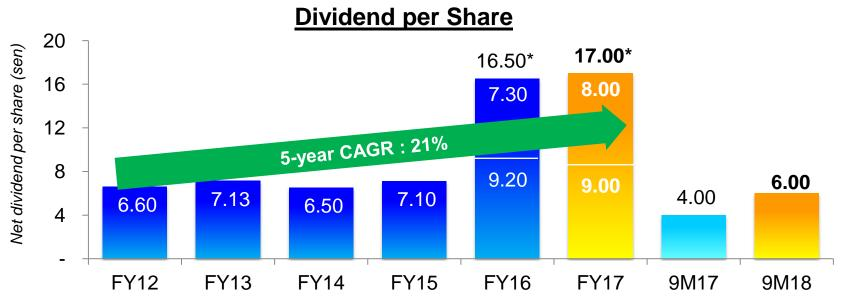


#### **Adjusted EBITDA**





## OVERVIEW CAPITAL MANAGEMENT STRATEGY



\*Includes a special dividend of 8.0 sen (FY16: 7.3 sen) per share

#### **Dividend**

- FY17 net dividend grew 3% yoy to 17.0 sen
- 1H18 interim dividend of 6.0 sen (Payout ratio: 45%)

#### **Share Buyback**

Net treasury shares to-date: 284 million (4.79% of total issued capital)



## MALAYSIA OPERATIONS





#### MALAYSIA – LEISURE & HOSPITALITY PERFORMANCE REVIEW – 3Q18 & 9M18

In RM'mil	3Q18	3Q17	% Change	9M18	9M17	% Change
Revenue	1,704.6	1,353.3	↑ <b>26</b> %	4,896.0	4,143.0	<b>†18%</b>
Adjusted EBITDA	641.2	336.4	↑91%	1,715.1	1,208.5	<b>†42%</b>
Adjusted EBITDA Margin	38%	25%		35%	29%	

- Improved hold percentage in the mid to premium players segment
- Higher business volume from the mass market segment
- Visitations grew by 14% in 9M18, boosted by new GITP attractions



## MALAYSIA – LEISURE & HOSPITALITY PERFORMANCE REVIEW IN 9M18

#### Revenue (RM'mil)

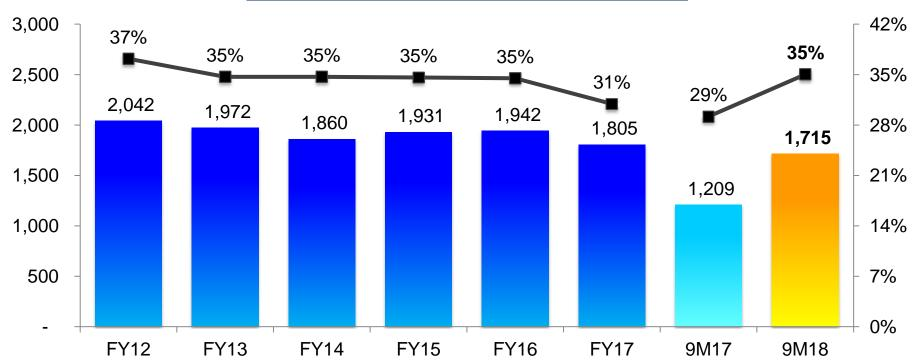


- Higher business volumes from the mass market segment
- Higher hold percentage in the mid to premium players segment



## MALAYSIA – LEISURE & HOSPITALITY PERFORMANCE REVIEW IN 9M18

#### Adjusted EBITDA (RM'mil) / Margin (%)



- Improving adjusted EBITDA margins primarily attributable to:
  - Improved operational performance following the roll out of GITP attractions



#### MALAYSIA RWG KEY STATISTICS IN 9M18



(9M17: 16.9m)

19.2m

个14%



72%
DAY-TRIPPERS

(9M17: 70%)

4.5m
MEMBERS
19% (9M17: 4.1mil)

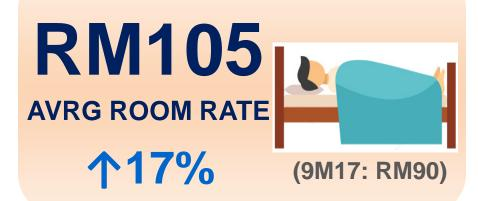




#### MALAYSIA RWG HOTEL PERFORMANCE IN 9M18







97% occupancy





# GENTING INTEGRATED TOURISM PLAN (GITP)







#### **OVERVIEW**





#### **OVERVIEW**



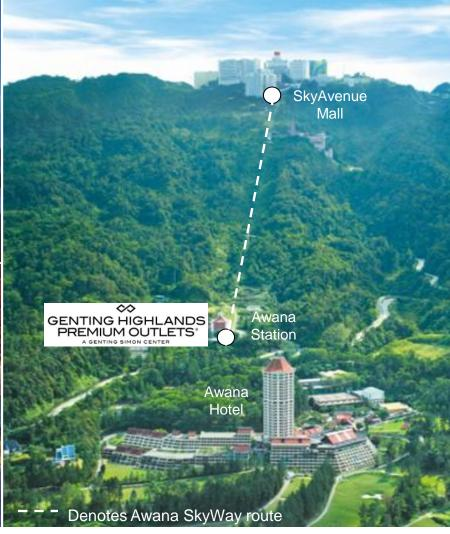
\*A property of Genting Simon Sdn Bhd, a JV between Genting Plantations Berhad and Simon Property Group



#### **AWANA SKYWAY**









...... Transporting visitors to key attractions at the resort

#### **SKYAVENUE**





#### **SKYAVENUE – F&B OUTLETS**









#### THEME PARK HOTEL






#### **SKYSYMPHONY**





#### **CROCKFORDS PLATINUM CLUB**





#### **CROCKFORDS HOTEL**





#### **THE VOID**





#### **SKYTROPOLIS FUNLAND**





### OVERSEAS OPERATIONS



## UNITED KINGDOM & EGYPT







## UK & EGYPT – LEISURE & HOSPITALITY PERFORMANCE REVIEW IN 3Q18 & 9M18

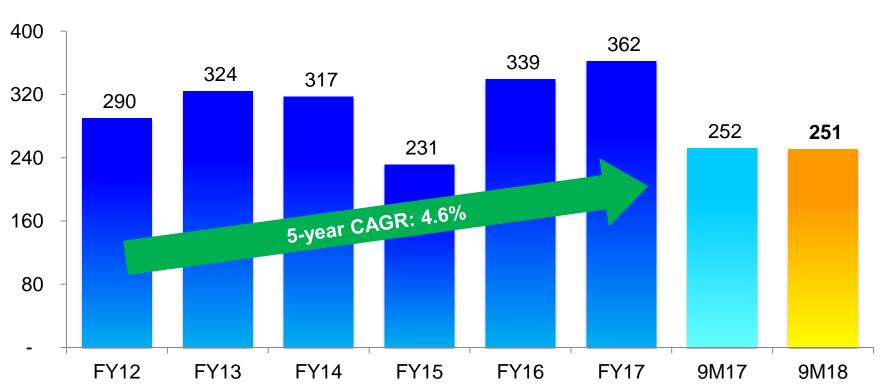
In £'mil	3Q18	3Q17	% Change	9M18	9M17	% Change
Revenue	94.6	92.7	<b>†2</b> %	250.9	251.8	Flat
Adjusted EBITDA	11.2	9.6	<b>↑16%</b>	22.3	30.2	<b>↓26%</b>
Adjusted EBITDA Margin	12%	10%		9%	12%	

- Higher contributions from Crockfords Cairo and UK interactive business in 3Q18
- 9M18 adjusted EBITDA impacted by higher debts written off
- Visitors ↓6% to 3.1m in 9M18 (9M17: 3.3m)



## UK & EGYPT – LEISURE & HOSPITALITY PERFORMANCE REVIEW – 9M18


#### Revenue (£'mil)



9M18 revenue remained stable amid subdued consumer sentiment



## UNITED STATES & BAHAMAS









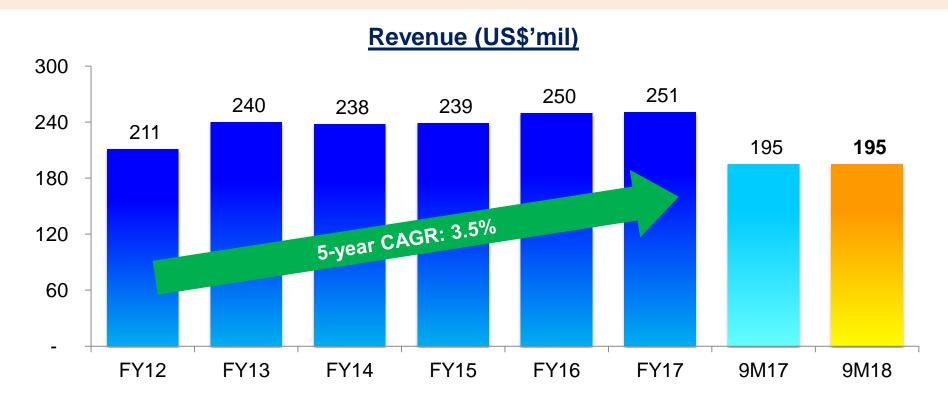
## US & BAHAMAS – LEISURE & HOSPITALITY PERFORMANCE REVIEW IN 3Q18 & 9M18

In US\$'mil	3Q18	3Q17	% Change	9M18	9M17	% Change
Revenue*						
RWNYC and RW Omni	72.5	70.5	<b>†3%</b>	224.8	217.4	<b>†3%</b>
RW Bimini	7.4	7.7	↓5%	20.5	20.3	<b>↑1%</b>
Total	79.9	78.2	↑ <b>2</b> %	245.3	237.7	_ ↑3%
Adjusted EBITDA*			-			_
RWNYC and RW Omni	26.3	24.9	<b>↑6%</b>	77.7	82.1	↓5%
RW Bimini	(8.8)	(11.0)	<b>†20%</b>	(24.1)	(37.6)	↑36%
Total	17.5	13.9	<u>†26%</u>	53.6	44.5	
Margin	22%	18%	-	22%	19%	_

- RW Omni: Improved performance following the refurbishment of Hilton Miami Downtown
- RWNYC: Stable performance despite increasing competition
- RW Bimini: Narrowing losses from improved operational efficiencies



## RWNYC – LEISURE & HOSPITALITY PERFORMANCE REVIEW – 9M18



- Continues to lead the Northeast US region at approx. 41.1%<sup>1</sup> market share in 9M18
- ~6,000 machines in operation at the facility (9M17: ~5,500 machines)
- Average WPU at US\$390 in 9M18 (9M17: US\$424)



<sup>1</sup> by gaming revenue

US

#### RESORTS WORLD OMNI HILTON MIAMI DOWNTOWN





#### US

#### **RWNYC EXPANSION**

- Broke ground on a USD400 million expansion in July 2017
- New attractions include a new 400-room hotel, additional gaming space and a variety of dining, entertainment and retail experiences
- Scheduled to open in phases from end of 2019





## LOOKING AHEAD







## LOOKING AHEAD PROSPECTS AND FOCUS

#### **Resorts World Genting**

- Leverage on new facilities and attractions
- Streamline operations and cost structure
- Review marketing strategies and intensify database marketing efforts







## LOOKING AHEAD PROSPECTS AND FOCUS

#### **UK & Egypt**

- Premium Players Segment: Manage business volatility
- Non-premium Players Segment: Improve business efficiency and grow market share
- RW Birmingham: Grow business volume and improve operating performance







## LOOKING AHEAD PROSPECTS AND FOCUS

#### **US & Bahamas**

- RWNYC: Continue intensifying direct marketing efforts and focus on RWNYC's USD400 million expansion
- RW Omni: Leverage on the newly renovated Hilton Miami Downtown
- RW Bimini: Improve operational efficiency and infrastructure







### THANK YOU

## Visit us at www.gentingmalaysia.com

#### Disclaimer

Some of the statements made in this presentation which are not statements of historical facts are forward-looking statements and are based on the current beliefs, assumptions, expectations, estimates, objectives and projections of the directors and management of the Genting Malaysia Group ("Group") about its business and the industry and markets in which it operates.

These statements are not guarantees of future performance and are subject to risks, uncertainties and other factors some of which are beyond the control of the Group and are difficult to predict. Consequently, actual results could differ materially from those expressed or forecast in the forward looking statements as a result of, among other factors, changes in economic and market conditions, changes in the regulatory environment and other business and operational risks. The Group does not undertake to update these forward-looking statements to reflect events or circumstances that may arise after publication.